



Research Repository UCD

Title	The Influence of Subgrade Subsidence on Train Track Dynamic Interaction
Authors(s)	O'Brien, Eugene J., Taheri, A., Gavin, Kenneth
Publication date	2012-04-18
Publication information	O'Brien, Eugene J., A. Taheri, and Kenneth Gavin. "The Influence of Subgrade Subsidence on Train Track Dynamic Interaction." Civil-Comp, April 18, 2012. https://doi.org/10.4203/ccp.98.110 .
Conference details	Railways 2012 The First International Conference on Railway Technology: Research, Development and Maintenance Las Palmas de Gran Canaria, Spain 18-20 April 2012
Publisher	Civil-Comp
Item record/more information	http://hdl.handle.net/10197/4061
Publisher's version (DOI)	10.4203/ccp.98.110

Downloaded 2025-12-04 22:53:12

The UCD community has made this article openly available. Please share how this access benefits you. Your story matters! (@ucd_oa)



© Some rights reserved. For more information

The Influence of Subgrade Subsidence on Train Track Dynamic Interaction

E.J. OBrien, A. Taheri and K. Gavin
School of Architecture, Landscape and Civil Engineering
University College Dublin, Ireland

Abstract

This paper reports results from a numerical model to calculate subgrade settlement in railway tracks due to repeated dynamic loading. The trains are modelled as rigid body 2-axle carriages on two layers of springs. The track is modelled as a beam supported on three layers of springs. Permanent deformation of the subgrade layer is calculated on the basis of a power law assumption. Patterns of dynamic forces are calculated on a smooth track and on a track subject to an initial subgrade 'pothole'. The latter is shown to grow with repeated loading and to change the mean patterns of applied force.

Keywords: dynamic, interaction, settlement, roughness, pothole.

1 Introduction

This paper considers the dynamic interaction between trains and track and how it influences and is influenced by track subgrade settlement. The process is modelled using a train/track dynamic interaction model, coupled with a simple model for subgrade settlement. Dynamic interaction causes patterns of dynamic force on the track which, after many repetitions, result in subgrade settlement. The settlement changes the excitation displacements applied to the train which, in turn, changes the pattern of applied dynamic force.

A great deal of literature has been published on the dynamic analysis of structures subjected to moving loads. Some detailed models have been developed that consider the coupling of vehicles and railway track [1-4]. These studies have focused on the dynamic interaction of the track and vehicle using non-linear Hertzian spring elements. Some studies, including this one, assume that each wheel is always in contact with the track using constraints at each contact point between wheels and rail [5-8].

In this paper, the vehicle is modelled as a 10 degree-of-freedom, lumped mass multi-body system comprising the vehicle body mass and its moment of inertia, the two bogie masses and their moments of inertia, and four wheel unsprung masses. The bogie mass is linked with the wheel unsprung mass through the primary suspension springs and linked with the vehicle body mass through secondary suspension springs. The railway track is divided into Euler-Bernoulli beam elements of finite length resting on three layers of elastic foundation. The three layers of discrete springs and dampers represent the elasticity and damping effects of the rail pads, the ballast, and the subgrade, respectively.

1.1 Modelling settlement due to cyclic loading of soils

The first major study of the response of soils to cyclic loading was undertaken by Seed [9-12]. Widespread interest in the area has resulted in a significant research effort. In a popular group of models, e.g., [13-20], a power law is applied to link the number of load cycles (N) and the accumulated strain (ε_p). Li & Selig [18] present a model which includes factors such as soil stress state, number of repeated loads, soil type and soil physical state:

$$\varepsilon_p = a(\sigma_d / \sigma_s)^m N^b \quad (1)$$

where a and m are material parameters, σ_d is the cyclic deviator stress and σ_s is the static soil strength. The model is used by Li & Selig [18] to predict the accumulated settlement in a track subgrade, and the predictions are shown to provide good agreement with experimental measurements. This approach is used here to predict the permanent deformation in the subgrade.

The sub-grade model analysed in this paper is a 1 m deep layer of high plasticity clay, divided into four layers, each 0.25 m deep. The input parameters for the subgrade material are based on values published in [18] for clay with a natural moisture content of 28.4%. On this basis, $\sigma_s = 193$ kPa, and a , m and b are 1.2, 2.4 and 0.18 respectively.

2 Modelling of the coupled vehicle and track system

2.1 Dynamic equations of the track

The finite element (FE) method is used to develop the equations of the railway track. The track used in this paper consists of three layers representing rail, pads, sleepers, ballast and subgrade. The rail is considered as a finite length Bernoulli-Euler beam. The sleepers and ballast are simplified as point masses and only vertical dynamic responses are taken into account. The rail clips and pads are treated as a spring/damper system with stiffness and damping. The ballast is represented as a

series of independent spring/dampers with stiffness and damping. Similarly, for short term response to load, the subgrade is represented as a series of spring/damper systems.

2.2 Coupling of the vehicle and the track

The vehicle-track interaction, illustrated in Figure 1, is analysed using an incremental procedure in the time domain. It is assumed that all displacements are known at time t , and that Δt is a small time increment. The objective is to solve the equations at time $t + \Delta t$. The vehicle equations were written with partitions in the matrices for the contact and non-contact parts.

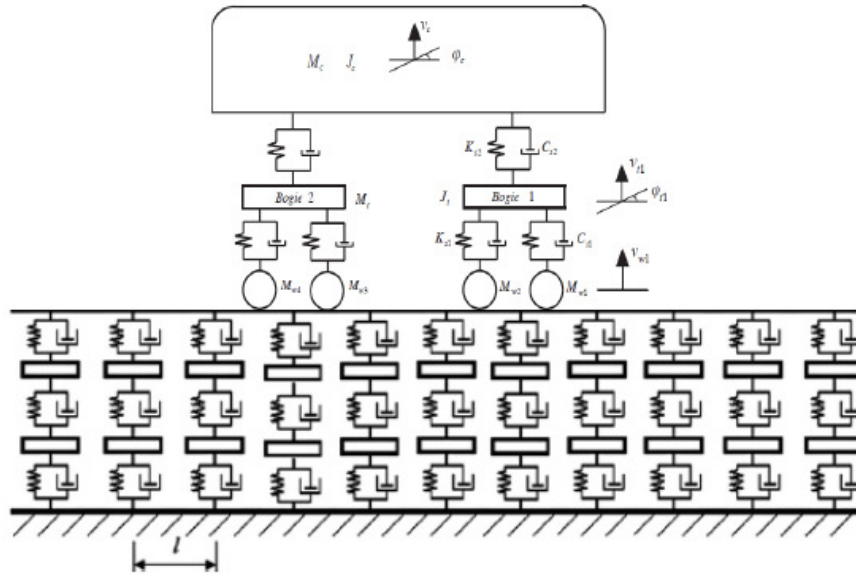


Figure 1: Coupling of vehicle and track structure (after [21]).

A rail element that is directly under a wheel load is considered to be an interaction element. Thus, at time $t + \Delta t$, only the 4 elements of the track that are directly acted upon by the wheel, are taken into account. The remaining parts of the track that are not in direct contact with the loads, are modelled with the original track element. To apply the Condensation Equation for the vehicle element, the vehicle degrees of freedom are eliminated.

3 Rail contact forces

Vehicle properties for the Chinese high speed train (CHR3) are used in these simulations [21,22]. To decrease the boundary effects, a total length of 68.4 m is chosen for the computation with 150 generalized beam elements, each 0.57m long to

match the sleeper spacing. The rail is taken to be 60 kg/m and continuously welded. It is first assumed to be perfectly smooth.

Figure 2 shows the deflection at one instant in time for the first 50 m of track, when the vehicle is travelling at a speed of 120 km/h. At each time, four points on the track, corresponding to the wheel positions, show maximum deflections, as can be seen in the figure. Figure 3 shows the variation in contact force with wheel location on the track. As expected, contact force peaks shortly after the wheel passes the relatively stiff supports provided by the sleepers. A second lesser peak occurs between sleepers due to an interference effect. The dynamic increment is modest relative to the static weight of 68.64 kN.

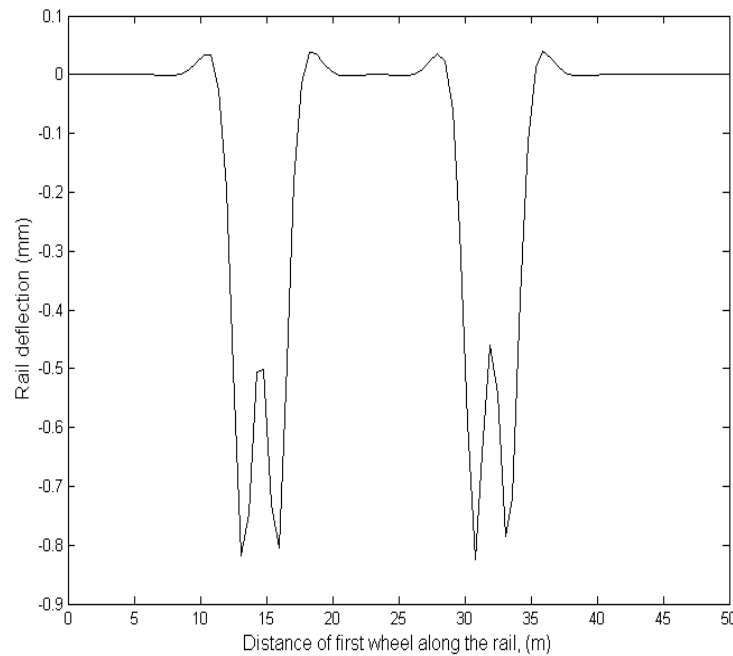


Figure 2: Deflection of smooth rail at one instant in time.

4 Effect of settlement

Contact force development is implemented using a feedback loop in the subgrade model, i.e., the pattern of forces cause permanent deformation in the subgrade layer, which leads to changes in the pattern of applied forces. Over many cycles of load, the pattern of forces changes and the deformations increase. Deformations are small so the model is only updated after every 1000 carriages.

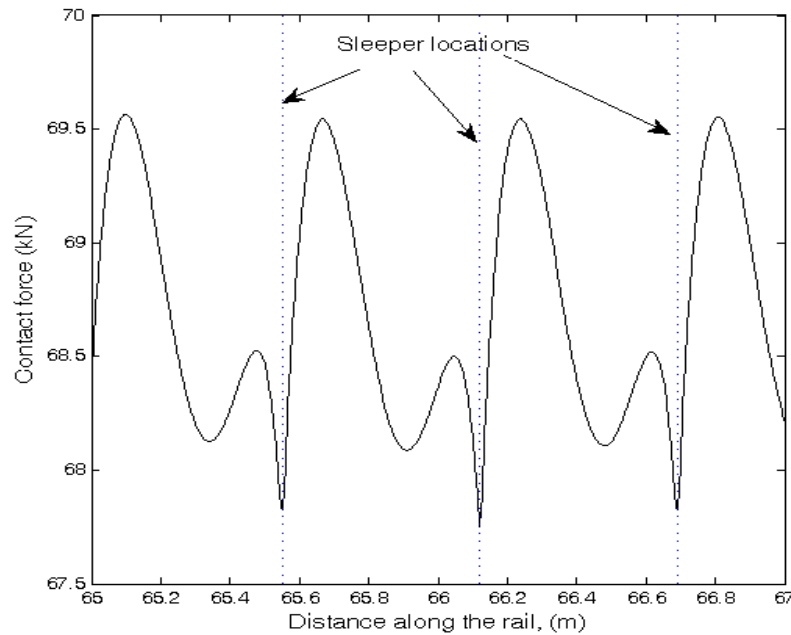


Figure 3: Contact force patterns on perfectly smooth rail (120 km/h).

A ‘pothole’ in the subgrade, i.e., local subsidence, is illustrated in Figure 4. The equation for the Gaussian (Normal) statistical distribution is used to generate a bell shaped depression. The maximum depth is 5 mm and the width (standard deviation) is 250 mm. This is simulated in the model using a distribution of initial displacements at the ballast layer that vary according to the Gaussian function. The resulting pattern of displacement for the other layers is also illustrated in the figure. Using initial displacements to generate the subgrade subsidence in this way causes considerably less pronounced settlement profiles in the other layers, including the rail (Figure 4). This is significant as rail settlement influences the pattern of applied forces.

Figure 5 illustrates the influence of the Gaussian distributed subgrade subsidence at $x = 61.8$ m on the contact forces. The velocity is 120 km/h and, apart from the subsidence, the rail is assumed to be perfectly smooth. A perfectly smooth track subgrade will settle due to repeated load. In this case, the pattern of forces is calculated from $x = 0$. Permanent deformation (settlement) is only calculated in the range from $x = 51$ m to $x = 75$ m. There is a clear boundary effect near these points as the carriage experiences the effect of a sudden change in subgrade elevation (after a number of passes, the carriages will experience a fall at $x = 51$ and a rise again at $x = 75$).

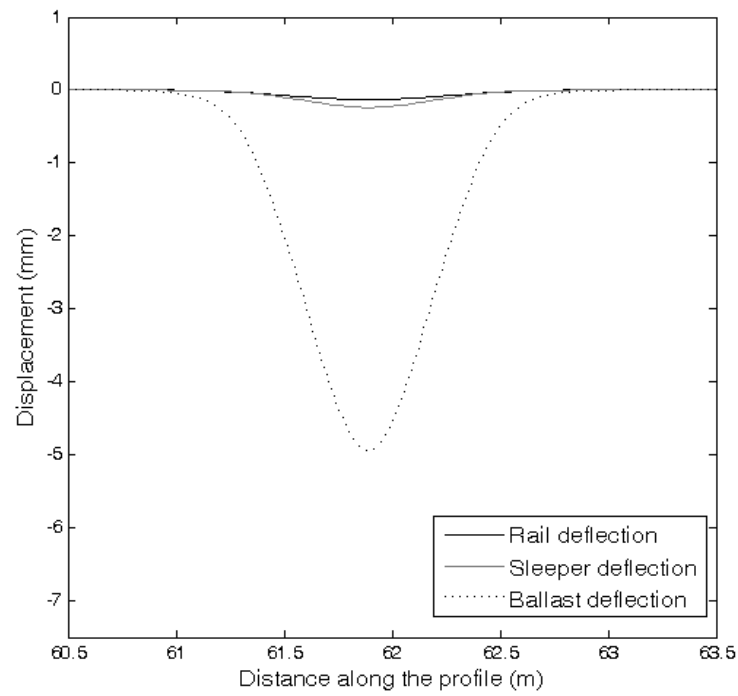


Figure 4: Displacement in each layer due to subgrade subsidence.

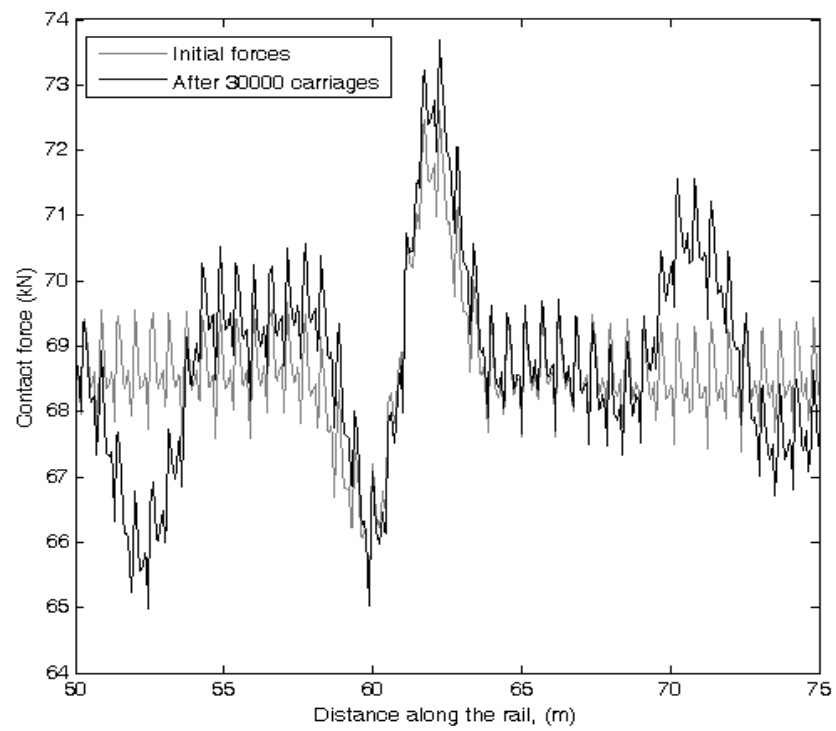


Figure 5: Contact forces due to 5 mm initial subgrade subsidence.&&

It can be seen that the forces near the pothole increase but not by much. The pothole grows with increasing numbers of carriages but not significantly more than adjacent points. The local variations in force due to the sleepers at 0.57 m intervals are more significant than the increase in forces adjacent to the pothole due to 30 000 carriages. The effect appears to be local – there are no significant increases in force over time at points remote from the initial pothole. Longer runs show that the rate of growth in the pothole tends to decrease over time.

4 Conclusions

This paper presents a numerical model for vehicle-track dynamic interaction using the dynamic condensation technique. The dynamic interaction model is coupled with a model of subgrade permanent deformation under repeated loading. The combined model provides unique insights into the nature of subgrade settlement in response to repeated rail dynamic loading. It is shown that subgrade settlement tends to grow but locally and modestly and at a decreasing rate over time.

Acknowledgements

The authors acknowledge the support received from the European Framework project, ASSET (Advanced Safety and Driver Support in Efficient Road Transport). Professor S. Iwnicki of Manchester Metropolitan University is thanked for his constructive comments during the development of this model.

References

- [1] T.H. Young, C.Y. Li, “Vertical Vibration Analysis of Vehicle/Imperfect Track Systems”, *Vehicle System Dynamics*, 40, 329-349, 2003.
- [2] X. Lei, L. Mao, “Dynamic response analyses of vehicle and track coupled system on track transition of conventional high-speed railway”, *Journal of Sound and Vibration*, 271(3), 1133-1146, 2004.
- [3] A. Yoshimura, M. Miwaand, Y. Kawasaki, “Study on numerical simulation methods of the railway vehicle-track dynamic interaction”, *Proceedings in Applied Mathematics and Mechanics*, 8, 10833-10834, 2008.
- [4] F. Lu, D. Kennedy, F.W. Williams, J.H. Lin, “Symplectic analysis of vertical random vibration for coupled vehicle–track systems”, *Journal of Sound and Vibration*, 317, 236-249, 2008.
- [5] Y.S. Wu, Y.B. Yang, “Steady-state response and riding comfort of trains moving over a series of simply supported bridges”, *Engineering Structures*, 25, 251-265, 2003.
- [6] P. Lou, Q. Zeng, “Formulation of equations of motion of finite element form for vehicle–track–bridge interaction system with two types of vehicle model”, *International Journal for Numerical Methods in Engineering*, 62, 435-474, 2005.

- [7] P. Lou, "Finite element analysis for train-track-bridge interaction system", *Archive Applied Mechanics*, 77, 707-728, 2007.
- [8] Z.C. Zhang, J.H. Lin, Y.H. Zhang, W.P. Howson, F.W. Williams, "Nonstationary random vibration analysis of coupled vehicle-bridge systems", *Engineering Computations*, 27, 712-732, 2010.
- [9] H.G. Seed, C.K. Chan, "Effects of Stress History and Frequency of Stress Application on Deformation of Clay Subgrades Under Repeated Loading", *HRB Proceedings*, 37, 555-575, 1958.
- [10] H.B. Seed, C.K. Chan, C.L. Monismith, "Effects of Repeated Loading on the Strength and Deformation of Compacted Clay", *HRB Proceedings*, 34, 541-558, 1958.
- [11] H.B. Seed, R.L. McNeill, "Soils deformation in normal compression and repeated loading tests", *HRB Bulletin* 141, 1956.
- [12] H.B. Seed, R.L. McNeill, J.D. Guenin, "Clay Strength Increase Caused by Repeated Loading", *ASCE Transactions*, 125, 141-161, 1960.
- [13] A. Marr, J.T. Christian, "Permanent displacement due to cyclic wave loading", *Journal of the Geotechnical Engineering Division, ASCE*, 107, 1129-1149, 1981.
- [14] V.A. Dyaljee, G.P. Raymond, "Repetitive Load Deformation of Cohesionless Soil", *Journal of the Geotechnical Engineering Division, ASCE*, 108, 1215-1229, 1982.
- [15] G. Bouckovalas, R.V. Whitman, W.A. Marr, "Permanent displacement of sand with cyclic loading", *Journal of Geotechnical Engineering*, 110(11), 1606-1623, 1984.
- [16] W.S. Kaggwa, J.R. Booker, J.P. Carter, "Residual strains in calcareous sand due to irregular cyclic loading", *Journal of Geotechnical Engineering, ASCE*, 117, 201-218, 1991.
- [17] H. Wolff, A.T. Visser, "Incorporating elasto-plasticity in granular layer pavement design", *Proceedings Institution of Civil Engineers Transport*, 105, 259-272, 1994.
- [18] D. Li, E.T. Selig, "Cumulative plastic deformation for fine-grained subgrade soils", *Journal of Geotechnical Engineering, ASCE*, 122(12), 1006-1013, 1996.
- [19] J.C. Chai, N. Miura, "Traffic-load-induced permanent deformation of road on soft subsoil", *Journal of Geotechnical and Geoenvironmental Engineering*, 128(11), 907-916, 2002.
- [20] M. Abdelkrim, G. Bonnet, P. Buhan, "A computational procedure for predicting the long term residual settlement of a platform induced by repeated traffic loading", *Computers and Geotechnics*, 463-476, 2003.
- [21] X. Lei, B. Zhang, "Influence of Track Stiffness on Vehicle and Track Interactions in Track Transition", *Proceedings of the Institution of Mechanical Engineers, Part F: Journal of Rail and Rapid Transit*, 224, 592-604, 2010.
- [22] Taheri, A., "Modelling Damage due to Vehicle Infrastructure Dynamic Interaction", PhD thesis, University College Dublin, 2012.